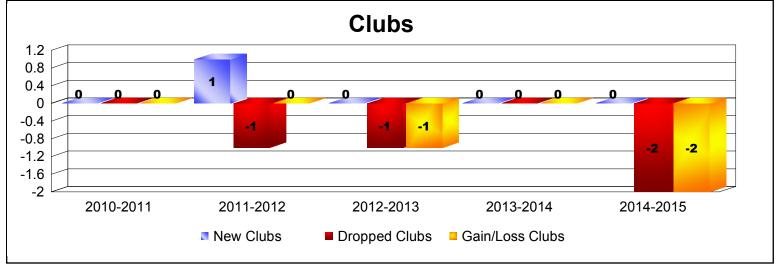
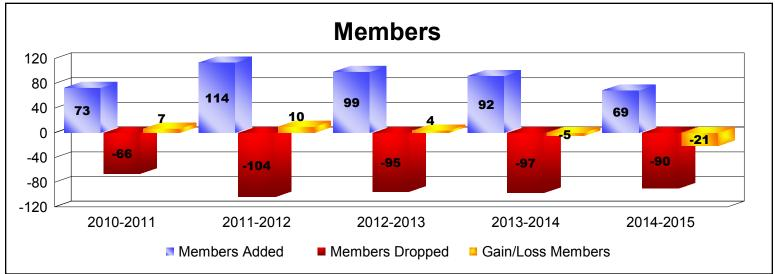
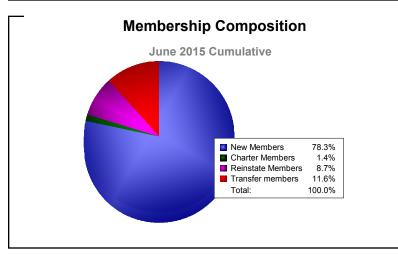
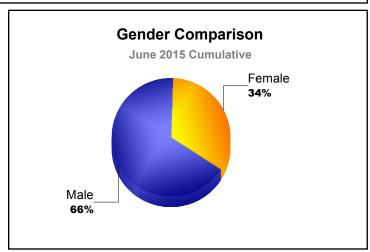
District U 4 As of June 2015 Cumulative

Year	New Clubs	Dropped Clubs	Gain/ Loss Clubs	New Members	Charter Members	Reinstate Members	Transfer Members	Total Member Added	Total Members Dropped	Gain/ Loss Members
2010-2011	0	0	0	64	0	6	3	73	-66	7
2011-2012	1	-1	0	76	28	4	6	114	-104	10
2012-2013	0	-1	-1	94	3	0	2	99	-95	4
2013-2014	0	0	0	81	1	8	2	92	-97	-5
2014-2015	0	-2	-2	54	1	6	8	69	-90	-21
Average	0	-1	-1	74	7	5	4	89	-90	-1









MBR0065 Page 1 of 1 7/23/2015 9:12:29AM